

This is a digital copy of a book that was preserved for generations on library shelves before it was carefully scanned by Google as part of a project to make the world's books discoverable online.

It has survived long enough for the copyright to expire and the book to enter the public domain. A public domain book is one that was never subject to copyright or whose legal copyright term has expired. Whether a book is in the public domain may vary country to country. Public domain books are our gateways to the past, representing a wealth of history, culture and knowledge that's often difficult to discover.

Marks, notations and other marginalia present in the original volume will appear in this file - a reminder of this book's long journey from the publisher to a library and finally to you.

Usage guidelines

Google is proud to partner with libraries to digitize public domain materials and make them widely accessible. Public domain books belong to the public and we are merely their custodians. Nevertheless, this work is expensive, so in order to keep providing this resource, we have taken steps to prevent abuse by commercial parties, including placing technical restrictions on automated querying.

We also ask that you:

- + *Make non-commercial use of the files* We designed Google Book Search for use by individuals, and we request that you use these files for personal, non-commercial purposes.
- + *Refrain from automated querying* Do not send automated queries of any sort to Google's system: If you are conducting research on machine translation, optical character recognition or other areas where access to a large amount of text is helpful, please contact us. We encourage the use of public domain materials for these purposes and may be able to help.
- + *Maintain attribution* The Google "watermark" you see on each file is essential for informing people about this project and helping them find additional materials through Google Book Search. Please do not remove it.
- + *Keep it legal* Whatever your use, remember that you are responsible for ensuring that what you are doing is legal. Do not assume that just because we believe a book is in the public domain for users in the United States, that the work is also in the public domain for users in other countries. Whether a book is still in copyright varies from country to country, and we can't offer guidance on whether any specific use of any specific book is allowed. Please do not assume that a book's appearance in Google Book Search means it can be used in any manner anywhere in the world. Copyright infringement liability can be quite severe.

About Google Book Search

Google's mission is to organize the world's information and to make it universally accessible and useful. Google Book Search helps readers discover the world's books while helping authors and publishers reach new audiences. You can search through the full text of this book on the web at http://books.google.com/

11-7440-311-13-1

TM 11-7440-311-13-1

TECHNICAL MANUAL

OPERATOR'S, ORGANIZATIONAL AND DIRECT SUPPORT MAINTENANCE MANUAL DESKTOP CUMPUTER HEWLETT-PACKARD MODEL 9845B





No. 1 August 1





The commercial manual cited in paragraph 1*a* contains copyright material reproduced by permission of Hewlett-Packard Co., 1021 8th Ave., King of Prussia, PA 19406.



3

TECHNICAL MANUAL

No. 11-7440-311-13-1

TM 11-7440-311-13-1 HEADQUARTERS DEPARTMENT OF THE ARMY WASHINGTON, DC, 15 November 1985

OPERATOR'S, ORGANIZATIONAL AND DIRECT SUPPORT MAINTENANCE MANUAL DESKTOP COMPUTER HP 9845B

REPORTING ERRORS AND RECOMMENDING IMPROVEMENTS

You can help improve this manual. If you find any mistakes or if you know of a way to improve the procedures, please let us know. Mail your letter, DA Form 2028 (Recommended Changes to Publications and Blank Forms), or DA Form 2028-2 located in the back of this manual direct to: Commander, US Army Communications-Electronics Command and Fort Monmouth, ATTN: AMSEL-ME-MP, Fort Monmouth, NJ 07703-5007. In either case, a reply will be furnished direct to you.

Table of Contents

		Paragraph	Page
	Scope	1	1
	Consolidated Index of Army Publications and Blank Forms	2	1
			1
			1
	Administrative Storage	5	1
	Destruction of Army Electronics Materiel	6	1
A.			A-1
B.	COMPONENTS OF END ITEM LIST		
I.	Introduction		B-1
Π.	Integral Components of End Item		B-2
Ш.	Basic Issue Items (Not applicable)		
C.	ADDITIONAL AUTHORIZATION LIST (Not applicable)		
D.	MAINTENANCE ALLOCATION		
L	Introduction		D-1
II.			
Ш.	Tool and Test Requirement for Desktop Computer HP9845B		D-4
IV.	Remarks.		D-5
E.	EXPENDABLE SUPPLIES AND MATERIALS LIST (Not applicable)		
		Consolidated Index of Army Publications and Blank Forms	I. Introduction II. Integral Components of End Item. III. Basic Issue Items (Not applicable) C. ADDITIONAL AUTHORIZATION LIST (Not applicable) D. MAINTENANCE ALLOCATION I. Introduction. II. Maintenance Allocation Chart for Desktop Computer HP9845B. III. Tool and Test Requirement for Desktop Computer HP9845B. IV. Remarks.



i/(ii blank)



·

Digitized by Google

1. Scope

a. This manual, together with the following Army authenticated manufacturer's publications, provides for

Manufacturer's Publication

HP 9845B (Basic Programming) HP 9845B (Service Manual) HP 9845B (Graphics ROM) HP 9845B (Assembly Language Quick Reference) HP 9845B (Assembly Execution ROM) HP 9845B (Assembly Development ROM) HP 9845B (Operating and Programming) HP 9845B (Installation, Operation and Test) HP 9845B (Monochromatic Graphics) HP 9845B (I/O ROM) HP 9845B (Advanced Programming ROM) HP 9845B (Mass Storage ROM) HP 9845B (Workbook) HP 9845B (ROM Programming Reference Tables and Index) HP 9845B (System 45 Manual Updates) HP 9845B (Quick Reference) HP 9845B (CE Handbook)

- b. This manual includes:
 - (1) References (appx A).
- (2) Components of End Item List (COEIL) (appx B).
- (3) Maintenance Allocation Chart (MAC) (appx D).

c. Repair parts and special tools lists are included in TM 11-7440-311-24P.

2. Consolidated Index of Army Publications and Blank Forms

Refer to the latest issue of DA Pam 310-1 to determine whether there are new editions, changes or additional publications pertaining to the equipment.

3. Maintenance Forms, Records, and Reports

a. Reports of Maintenance and Unsatisfactory Equipment. Department of the Army forms and procedures used for equipment maintenance will be those prescribed by DA Pam 738-750, as contained in Maintenance Management Update.

b. Report of Packaging and Handling Deficiencies. Fill out and forward SF 364 (Report of Discrepancy ROD)) as prescribed in AR 735-11-2/DLAR 4140.55/-NAVMATINST 4355.73A/AFR 400-54/MCO 4430.3F.

c. Discrepancy in Shipment Report (DISREP) (SF

complete operator's, organizational, and direct support maintenance coverage for the Hewlett-Packard Desktop Computer, Model 9845B.

Technical Manual
TM 11-7440-311-13-2
TM 11-7440-311-13-3
TM 11-7440-311-13-4
TM 11-7440-311-13-5
TM 11-7440-311-13-6
TM 11-7440-311-13-7
TM 11-7440-311-13-8
TM 11-7440-311-13-9
TM 11-7440-311-13-10
TM 11-7440-311-13-11
TM 11-7440-311-13-12
TM 11-7440-311-13-13
TM 11-7440-311-13-14
TM 11-7440-311-13-15
TM 11-7440-311-13-16
TM 11-7440-311-13-17
TM 11-7440-311-13-18

361). Fill out and forward Discrepancy in Shipment Report (DISREP) (SF 361) as prescribed in AR 55-38/-NAVSUPINST 4610.33C/AFR 75-18/MCO P4610.19D/DLAR 4500.15.

4. Reporting Equipment Improvement Recommendations (EIR)

If your equipment needs improvement, let us know. Send us an EIR. You, the user, are the only one who can tell us what you don't like about your equipment. Let us know why you don't like the design. Put it on an SF 368 (Quality Deficiency Report). Mail it to Commander, US Army Communications-Electronics Command and Fort Monmouth, ATTN: AMSEL-ME-MP, Fort Monmouth, New Jersey 07703-5007. We'll send you a reply.


5. Administrative Storage

Administrative storage of equipment issued to and used by Army activities will have preventive maintenance performed in accordance with the PMCS charts before storing. When removing the equipment from administrative storage the PMCS should be performed to assure operational readiness.

6. Destruction of Army Electronics Materiei

Destruction of Army electronics materiel to prevent ene---my use shall be in accordance with TM 750-244-2.






APPENDIX A REFERENCES

DA Pam 310-1	Consolidated Index of Army Publications and Blank Forms.
DA Pam 738-750	The Army Maintenance Management System (TAMMS).
*TM 11-7440-311-13-2	HP 9845B Desktop Computer (Basic Programming) (93000).
*TM 11-7440-311-13-3	HP 9845B Desktop Computer (Bask Frigramming) (95000).
*TM 11-7440-311-13-4	HP 9845B Desktop Computer (Graphics ROM) (91050).
*TM 11-7440-311-13-5	
*TM 11-7440-311-13-6	HP 9845B Desktop Computer (Assembly Language Quick Reference) (91081).
*TM 11-7440-311-13-7	HP 9845B Desktop Computer (Assembly Execution ROM Manual) (91082).
	HP 9845B Desktop Computer (Assembly Development ROM) (91085).
*TM 11-7440-311-13-8	HP 9845B Desktop Computer (Operating and Programming) (90000).
*TM 11-7440-311-13-9	HP 9845B Desktop Computer (Installation, Operation and Test) (93005).
*TM 11-7440-311-13-10	HP 9845B Desktop Computer (Monochromatic Graphics) (93050).
*TM 11-7440-311-13-11	HP 9845B Desktop Computer (I/O ROM) (93060).
*TM 11-7440-311-13-12	HP 9845B Desktop Computer (Advanced Programming ROM) (93065).
*TM 11-7440-311-13-13	HP 9845B Desktop Computer (Mass Storage ROM) (93070).
*TM 11-7440-311-13-14	HP 9845B Desktop Computer (Workbook) (93090).
*TM 11-7440-311-13-15	HP 9845B Desktop Computer (ROM Programming Reference Tables and Index)
	(93096).
*TM 11-7440-311-13-16	HP 9845B Desktop Computer (System 45 Manual Updates) (93099).
*TM 11-7440-311-13-17	HP 9845B Desktop Computer (Quick Reference) (93015).
*TM 11-7440-311-13-18	HP 9845B Desktop Computer (CE Handbook) (90039).
*TM 11-7440-311-24P	Organizational, Direct Support, and General Support Maintenance Repair Parts and
	Special Tools Lists for Hewlett-Packard 9845B Desktop Computer.
TM 740-90-1	Administrative Storage of Equipment.
TM 750-244-2	Procedures for Destruction of Electronics Materiel to Prevent Enemy Use (Electronics
	Command).

* Not stocked by the Army Publications Center. Copies may be obtained from Commander, US Army Communications-Electronics Command and Fort Monmouth, ATTN: AMSEL-ME-PEW, Fort Monmouth, New Jersey 07703-8007.



Digitized by Google

APPENDIX B COMPONENTS OF END ITEM LIST

Section I. INTRODUCTION

B-1. Scope

This appendix lists integral components of and basic issue items for the Hewlett-Packard Model 9845B Desktop Computer to help you inventory items required for safe and efficient operation.

B-2. General

This Components of End Item List is divided into the following sections:

a. Section II. Integral Components of the End Item. These items, when assembled, comprise the HP 9845B Desktop Computer and must accompany it whenever it is transferred or turned in. The illustrations will help you identify these items.

b. Section III. Basic Issue Items. Not applicable.

B-3. Explanation of Columns

a. Illustration. This column is divided as follows:

(1) Figure number. Indicates the figure number of the illustration on which the item is shown.

(2) Item number. The number used to identify item called out in the illustration.

b. National Stock Number. Indicates the National stock

number assigned to the item and which will be used for requisitioning.

c. Part Number. Indicates the primary number used by the manufacturer, which controls the design and characteristics of the item by means of its engineering drawings, specifications, standards, and inspection requirements to identify an item or range of items. Following the part number, the Federal Supply Code for Manufacturers (FSCM) is shown in parentheses.

d. Description. Indicates the Federal item name and, if required, a minimum description to identify the item.

e. Location. The physical location of each item listed is given in this column. The lists are designed to inventory all items in one area of the major item before moving on to an adjacent area.

f. Usable on Code. Not applicable.

g. Quantity Required (Qty Reqd). This column lists the quantity of each item required for a complete major item.

h. Quantity. This column is left blank for use during an inventory. Under the Rcvd column, list the quantity you actually receive on your major item. The Date columns are for your use when you inventory the major item at a later date; such as for shipment to another site.



SECTION II INTEGRAL COMPONENTS OF END ITEM

(B)	STOCK						· · · · · · · · · · · · · · · · · · ·	ΠΙΤΥ
ITEM	NUMBER				ON CODE	REQD	RCVD	DATE
NO.		PART NUMBER	(FSCM)					
		DESKTOP COMPUTER HP9845B						
	NO.	NO.	DESKTOP COMPUTER MP9845B	DESKTOP COMPUTER HP98A58	DESKTOP COMPUTER H#98458			NC PART NUMBER (PECA) DESKTOP CONJUTER HOPSAGE DESKTOP CONJUTER HOPSAGE



I

APPENDIX D MAINTENANCE ALLOCATION

Section i. INTRODUCTION

D-1. Generai

This appendix provides a summary of the maintenance operations for the Hewlett-Packard Model 9845B Desktop Computer. It authorizes categories of maintenance for specific maintenance functions on repairable items and components and the tools and equipment required to perform each function. This appendix may be used as an aid in planning maintenance operations.

D-2. Maintenance Function

Maintenance functions will be limited to and defined as follows:

a. Inspect. To determine the serviceability of an item by comparing its physical, mechanical, and/or electrical characteristics with established standards through examination.

b. Test. To verify serviceability and to detect incipient failure by measuring the mechanical or electrical characteristics of an item and comparing those characteristics with prescribed standards.

c. Service. Operations required periodically to keep an item in proper operating condition, i.e., to clean (decontaminate), to preserve, to drain, to paint, or to replenish fuel, lubricants, hydraulic fluids, or compressed air supplies.

d. Adjust. To maintain, within prescribed limits, by bringing into proper or exact position, or by setting the operating characteristics to the specified parameters.

e. Align. To adjust specified variable elements of an item to bring about optimum or desired performance.

f. Calibrate. To determine and cause corrections to be made or to be adjusted on instruments or test measuring and diagnostic equipments used in precision measurement. Consists of comparisons of two instruments, one of which is a certified standard of known accuracy, to detect and adjust any discrepancy in the accuracy of the instrument being compared.

g. Install. The act of emplacing, seating, or fixing into position an item, part, module (component or assembly) in a manner to allow the proper functioning of the equipment or system.

h. Replace. The act of substituting a serviceable like type part, subassembly, or module (component or assembly) for an unserviceable counterpart.

i. Repair. The application of maintenance services (inspect, test, service, adjust, align, calibrate, replace) or other maintenance actions (welding, grinding, riveting, straightening, facing, remachining, or resurfacing) to restore serviceability to an item by correcting specific damage, fault, malfunction, or failure in a part, subassembly, module (component or assembly), end item, or system. j. Overhaul. That maintenance effort (service/action) necessary to restore an item to a completely serviceable/-operational condition as prescribed by maintenance standards (i.e., DMWR) in appropriate technical publications. Overhaul is normally the highest degree of maintenance performed by the Army. Overhaul does not normally return an item to like new condition.

k. Rebuild. Consists of those services/actions necessary for the restoration of unserviceable equipment to a like new condition in accordance with original manufacturing standards. Rebuild is the highest degree of materiel maintenance applied to Army equipment. The rebuild operation includes the act of returning to zero those age measurements (hours, miles, etc.) considered in classifying Army equipments/components.

D-3. Column Entries

a. Column 1, Group Number. Column 1 lists group numbers, the purpose of which is to identify components, assemblies, subassemblies, and modules with the next higher assembly.

b. Column 2, Component/Assembly. Column 2 contains the noun names of components, assemblies, subassemblies, and modules for which maintenance is authorized.

c. Column 3, Maintenance Functions. Column 3 lists the functions to be performed on the item listed in column 2. When items are listed without maintenance functions, it is solely for purpose of having the group numbers in the MAC and RPSTL coincide.

d. Column 4, Maintenance Category. Column 4 specifies, by the listing of a "work time" figure in the appropriate subcolumn(s), the lowest level of maintenance authorized to perform the function listed in column 3. This figure represents the active time required to perform that maintenance function at the indicated category of maintenance. If the number or complexity of the tasks within the listed maintenance function vary at different maintenance categories, appropriate "work time" figures will be shown for each category. The number of task-hours specified by the "work time" figure represents the average time required to restore an item (assembly, subassembly, component, module, end item or system) to a serviceable condition under typical field operating conditions. This time includes preparation time, troubleshooting time, and quality assurance/quality control time in addition to the time required to perform the specific tasks identified for the maintenance functions authorized in the maintenance allocation chart. Subcolumns of column 4 are as follows:

- C Operator/Crew
- **O** Organizational

F - Direct Support

H - General Support

D - Depot

e. Column 5, Tools and Equipment. Column 5 specifies by code, those common tool sets (not individual tools) and special tools, test, and support equipment required to perform the designated function.

f. Column 6, Remarks. Column 6 contains an alphabetic code which leads to the remark in section IV, Remarks, which is pertinent to the item opposite the particular code.

D-4. Tool and Test Equipment Requirements (Sect. iii)

a. Tool or Test Equipment Reference Code. The numbers in this column coincide with the numbers used in the tools and equipment column of the MAC. The numbers indicate the applicable tool or test equipment for the maintenance functions. b. Maintenance Category. The codes in this column indicate the maintenance category allocated the tool or test equipment.

c. Nomenclature. This column lists the noun name and nomenclature of the tools and test equipment required to perform the maintenance functions.

d. National/NATO Stock Number. This column lists the National/NATO stock number of the specific tool or test equipment.

e. Tool Number. This column lists the manufacturer's part number of the tool followed by the Federal Supply Code for manufacturers (5-digit) in parentheses.

t

D-5. Remarks (Sect. iV)

a. Reference Code. This code refers to the appropriate item in section II, column 6.

b. Remarks. This column provides the required explanatory information necessary to clarify items appearing in section II.

SECTION II MAINTENANCE ALLOCATION CHART FOR DESKTOP COMPUTER HP98458

(I) GROUP	(2) COMPONENT/ASSEMBLY	(3) MAINTENANCE	N	MINTEN	(4) ANCE C	(5) TOOLS	(6) REMARKS		
NUMBER		FUNCTION	с	0	F	н	D	AND EQPT.	rus maritas
00	Desktop Computer HP 98455 w/OPT 060, 312, 800 NTBF = 2634 Hrs	Inspect Service Test Test Replace Repair Repair		0.1 0.5 0.5	0.5 1.0		3.0 4.0	1,2 1-3	A,B
01	LPU ROM PC Assembly 09845-66542 A42	Inspect Test Replace Repair			0.1 0.5		1.0 3.0	3	
02	PPU ROM PC Assembly 09845-66544 A44	Inspect Test Replace Repair			0.1 0.5		1.0 3.0	3	
03	CRT Alpha Control Assembly 09845-66503 A3	Inspect Test Replace Repair			0.1 0.5		1.0 3.0	3	
04	Alpha Control Logic Assembly 96770-66534 A34	Inspect Test Repair Repair			0.1 0.5		1.0 3.0	3	
05	LPU Processor Memory Control Assy 09845-66515 A15	Inspect Test Replace Repair			0.1 0.5		1.0 3.0	3	
06	PPU Processor Nemory Control Assy 09845-66516 A16	Inspect Test Replace Repair			0.1 0.5		1.0 3.0	3	
07	PPU RAN/ROM Assy 09845-66527 A27	Inspect Test Replace Repair			0.1 0.5		1.0 3.0	3	
08	Notharboard 09845-66500	Inspect Test Replace Repair					0.2 1.0 1.0 3.0		
09	Display Motherboard 09845-66571 A71	Inspect Test Replace Repair					0.1 1.0 0.5 3.0		
10	Display Logic Assy 09845–66573 A73	Inspect Test Replace Repair			0.1 0.5		1.0 3.0	3	
11	CRT Analog Assy 09845-66574 A74	Inspect Test Replace Repair			0.1 0.5		1.0 3.0	3	
12	High Voltage Assy 09845–66575 A75	Inspect Test Replace Repair			0.1 0.5	1	1.0 3.0	3	
13	Power_Supply_Assy 09845-67980	Inspect Test Replace Repair			0.1 0.5		1.0 3.0	3	
14	Cartridge Drive Logic Assy 09845-66561 A61	Inspect Test Replace Repair			0.1 0.5		1.0 3.0	3	D-3

D-3

1

٠



SECTION II MAINTENANCE ALLOCATION CHART FOR DESKTOP COMPUTER HP98458

(I) GROUP	(2) COMPONENT/ASSEMBLY	(3) MAINTENANCE	м	AINTEN	(4) ANCE C	TEGOR	Y	(5) TOOLS	(6) REMARKS
NUMBER		FUNCTION	с	٥	F	н	D	AND EQPT.	
15	Keyboard Logic Assy 09845-66532 A32	Inspect Test Replace Repair			0.1 0.5		1.0 3.0	3	
16	Keyswitch Assy 09845-68000	Inspect Test Replace Repair			0.1 0.5		1.0 3.0	3	
17	Cartridge Drive 09845-67962 A62	Inspect Test Replace Repair			0.1 0.5		1.0 3.0	3	
18	Printer Board Assy 09845-66551 A51	Inspect Test Replace Repair			0.1 0.5		1.0 3.0	3	
19	Printer Motor Control Assy 09845-66555 A55	Inspect Test Replace Repair			0.1 0.5		1.0 3.0	3	
20	Print Mechanism Assy 09845-67162	Inspect Test Replace Repair			0.1 0.5		1.0 3.0	3	
21	Printer Bucket Assy 09845-67951	Inspect Test Replace Repair			0.1 0.5		1.0 3.0	3	

D-4



ŧ

SECTION JEC TOOL AND TEST EQUIPMENT REQUIREMENTS FOR DESKTOP COMPUTER .HP98458

EQUIPMENT REF CODE	MAINTENANCE CATEGORY	NOMENCLATURE	NATIONAL/NATO STOCK NUMBER	TOOL NUMBE
1	F	DIGITAL MULTIMETER AN/USM-486	6625-01-145-2430	8050A (89536)
2	F	DUAL TRACE OSCILLOSCOPE	6625-01-119-7314	475 (80009)
3	F	TOOL KIT, ELECTRONIC EQUIPMENT	5180-00-610-8177	

\$

MISA-FM 2133-77 D+5



SECTION IV. REMARKS

REFERENCE CODE	REMARKS
A	REPAIR CONSISTS OF REPLACEMENT OF SUBASSEMBLIES AND MAINFRAME COMPONENTS AS REQUIRED.
В	A2, A4, A72, AND A76 ARE THROWAWAY CCA'S.
	, ατη αναγγαριατική ματικική μ
	standing and an and an
	*
D-6	

Digitized by Google


1

.

		シイ	DOPE AL FORM, C	JOT DOWN THE BOUT IT ON THIS AREFULLY TEAR IT LD IT AND DROP IT MAIL!	WRONG WITH THIS PUBLICATION? (PRINT YOUR UNIT'S COMPLETE ADDRESS) Commander Stateside Army Depot ATTN: AMSTA-US Stateside, N.J. 07703-5007 ESENT 10 July 1975
	TION NUME		2	PUBLICATION DATE	PUBLICATION TITLE Radar Set AN/PRC-76
	CTPIN-P				
PAGE	PARA- GRAPH	FIGURE	TABLE	IN THIS SPACE TELL WHAT AND WHAT SHOULD BE DO	
2-25	2-28		3-1	procedure be change antenna lag rather REASON: Experience the antenna servo s gusting in excess of rapidly accelerate strain to the drive adjusting the lag to operation.	installation antenna alignment d throughout to specify a 2 [°] IFF than 1 [°] . has shown that with only a 1 [°] 1 system is too sensitive to wind of 25 knots, and has a tendency t and decempate as it hunts, caus train. Hurting is minimized by to 2 [°] without degradation of
5-6	5-8			REASON: The adjust FAULT index of cal ment to light the T Add new step f.1 to step e.1, above.	ment procedure for the TRANS POW ls for a 3 db (500 watts) adjust RANS POWER FAULT indicator. read, "Replace cover plate remo
				REACON: To replace	the cover plate.
		F03	\$		change "+24 VDC to "+5 VDC." The output line of the 5 VDC power the input voltage.
SSG	NAME. GRAD I. M. D	eSpiri	tof	NONE NUMBER 999-1776	P.SIF YOUR OUTFIT WANTS TO KNOW ABOUT YOU

.

ı



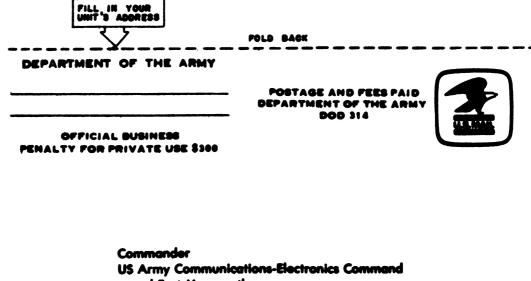
REVERSE OF DA FORM 2028-2

Digitized by Google

	\sim		F	RECOMM	IENDED CHAN	IGES TO	DEQUIPMENT TECHNICAL PUBLICATIONS
$\overline{7}$	["1]	$\overline{)}$			Someti	NING	WRONG WITH THIS PUBLICATION?
		`) (OWN THE	FROM	
5	Ĩ	1	DOPE A	BOUT I	T ON THIS		
			ΙΤ Ουτ	, FOLI	ULLY TEAR	DATE	SENT
l V		A l	DROP IT	IN TH	E MAIL.		
PUBLICAT	TION NUM	BER			PUBLICATION 1	DATE	PUBLICATION TITLE Desktop Computer Hewlett-Packard Model 9845B
TM 1		-311-13			15 Nov 19		
PAGE NO.	PARA- GRAPH	FIGURE NO.	TABLE NO.		SPACE TELL WH		
	•	~~.					
PRINTED NAA	AE GRADE O	R TITLE AND	ELEPHONE N	JMBER		SIGN H	ERE
DA .5		28-2		REVIOUS		R	.S. IF YOUR OUTFIT WANTS TO KNOW ABOUT YOUR ECOMMENDATION MAKE A CARBON COPE OF THIS IND GIVE IT TO YOUR HEADQUARTERS.







Commander US Army Communications-Electronics Command and Fort Monmouth ATTN: AMSEL-ME-MP Fort Monmouth, New Jersey 07703-5007



TEAR ALONS

PERFORATED LINE

Official:

JOHN A. WICKHAM JR. General, United States Army Chief of Staff

MILDRED E. HEDBERG Brigadier General, United States Army The Adjutant General

Distribution: To be distributed in accordance with special list.

+ U.S. GOVERNMENT PRINTING OFFICE: 1986-605-042/20178

.

. .

a server and the second s

1 K 2

· ·







